Investor Information





Snapshot of the Quarter





Key Messages



Stable Financial Performance; Despite Challenging Environment• Highest ever Operating Profit at 1135 Cr, grew by 22% YoY• Net Profit @ 367 Cr, impacted by higher provisions during the quarter • NII stable @1418 Cr		 Credit Growth in Chosen Areas Total Advances grew by 8% YoY Retail Advances grew by 15% YoY Agri Business grew by 24% YoY Commercial Banking grew by 10% YoY 		
Disciplined Provisioning Strategy in Place	 Granular Liability Franchise Total Savings Deposits grew by 19% YoY CASA grew by 19% YoY and CASA Ratio at all time high level of 34.81% Retail Deposits at 93% of Total Deposits 	 Income and Cost Streams Other Income @ 650 Cr, grew by 33% YoY, Core Fee Income at 255 Cr Cost to Income improved to 45.12%, down 264 bps YoY NIM @ 3.15%, an increase of 8 bps YoY 		
Infusion of High Quality Capital – IFC invests 4.99% in the Bank	 Asset Quality GNPA at 3.50% and NNPA @ 1.23% PCR maintained at 65% level, despite higher slippages during the quarter Almost 85 Cr of fresh slippage is Gold Loan and related accounts 	 Steady Growth in Market Share Market Share in Advances at 1.21% Market Share in Deposits at 1.09% Market Share in Personal Inward remittance business increased to 18.20% 		
Digital Dominance Visible	 New Initiatives/ Digital Update Launched Credit Card for ETB customers, with seamless end to end digital onboarding. Topped Digital Scorecard published by Ministry of Electronics & Information Technology (MEITY) for the month of February & March 21 	Balance Sheet and Capital • Balance Sheet grew by 8% YoY (Rs 2.00 L Cr) • Total business grew by 8% YoY (2.99 L Cr) • CRAR at 14.64%		

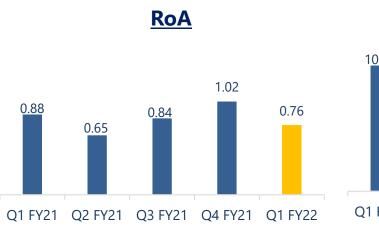
Performance Highlights Y-o-Y

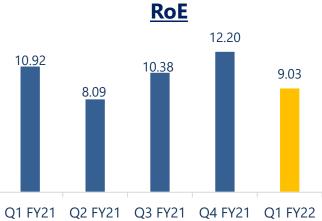
FEDERAL BANK YOUR PERFECT BANKING PARTNER

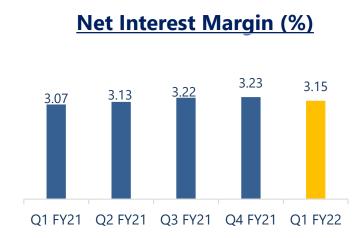
Operating Profit Net Profit	22% -8%	Retail Banking Agri Banking	15% 24%
RoA RoE	@0.76 % @9.03 %	Business Banking (BuB)	9% 🕇
Cost to Income Ratio	@45.12 %	Commercial Banking (CoB)	10% 🕇
GNPA NNPA	@ 3.50% @ 1.23%	Total Advance	8%
NII NIM	9% † @ 3.15%	CASA NRE Deposit	19% 1 0%
Capital Adequacy (CRAR)	@14.64% 🕇	Total Deposit	9% 🛧

Key Ratios





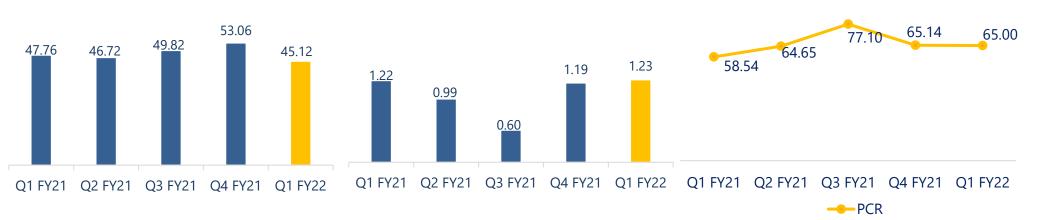




Cost to Income Ratio

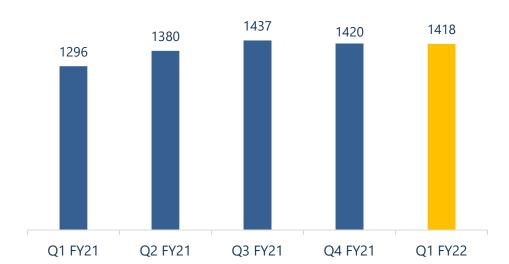
<u>NNPA (%)</u>

<u>PCR (%)</u>



Key Revenue Parameters

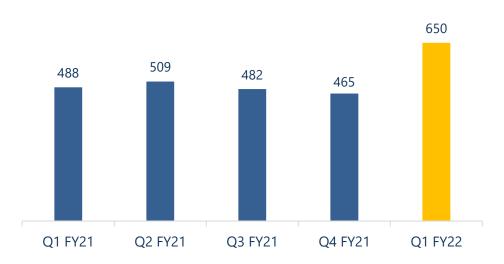
FEDERAL BANK



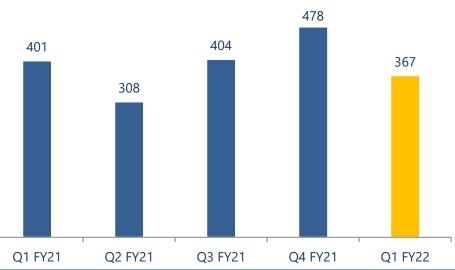
Net Interest Income

Other Income

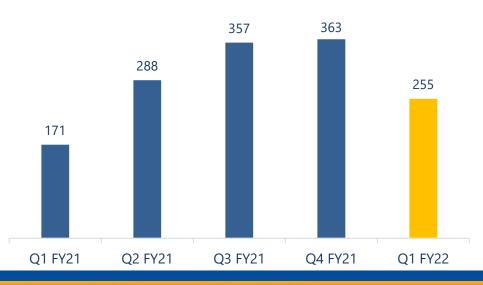




<u>Net Profit</u>



Fee Income



FEDERAL BANK YOUR PERFECT BANKING PARTNER

		Q1 FY22	Q4 FY21	Q3 FY21	Q2 FY21	Q1 FY21
Shareholder Value	Book Value (Per Share in ₹)	82.60	80.77	78.39	76.38	74.85
Shareholder value	EPS (annualized)	7.38	9.71	8.04	6.12	8.07
Granularity	CASA + Deposits <2 Cr (% of Total Deposits)	88%	88%	90%	90%	89%
	ROA	0.76	1.02	0.84	0.65	0.88
Profitability (Annualized)	RoRWA	1.49	1.91	1.64	1.28	1.64
(Annualizea)	ROE	9.03	12.20	10.38	8.09	10.92
Efficiency	Cost/Income	45.12	53.06	49.82	46.72	47.76
Linclency	Net NPA%	1.23	1.19	0.60	0.99	1.22

Asset Quality Trends

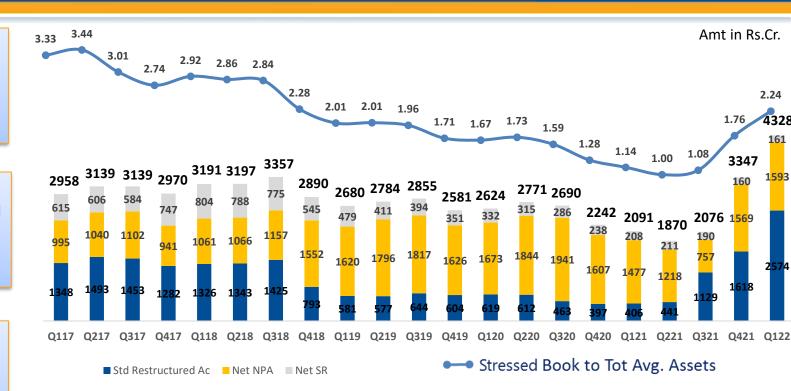


Collection Efficiency maintained at 95%, despite the challenging environment

Covid Specific Restructuring as on Q1 FY22 at 1.82% of total advance

PCR increased from 58.54% to 65.00% on a YoY basis

Corporate Book holding well with no major accounts in Watch List



Movement of NPA

Gross NPA as on 31.03.2021	4602
Add Fresh Slippage	640
Add Increase in Balances in Existing NPAs	49
Deduct Recoveries/ Upgrades	-203
Deduct Written Off	-439
Gross NPA as on 30.06.2021	4649

Provisions in Q1

Loan Loss	459
Investment Loss	0
Restructured Accounts	0
Standard Accounts	180
Other Purposes	3
Total Provisions	642

Fresh Slippages Break up



	Fresh	Slippage	s				
	Q1 FY22	Q4 FY21	Q3* FY21	Q2 FY21	Q1 FY21	ТҮРЕ	C Balanc
Retail	127	301	314	1	1	STANDARD	2574
Agri	157	89	159	1	1	Net NPA	341
BuB	169	73	196	1	0	TOTAL	2915
СоВ	117	135	108	0	8		Se
Corporate	70	0	312	0	174	Face Value	e
Total	640	598	1089	3	184	Book Valu	e

Q1

* Includes Proforma slippages

NPA Composition		Q1 FY22	Q4 FY21
Business		NPA	NPA
Gross NPA	Retail	1284	1222
	Agri	839	715
	BuB	950	847
	СоВ	785	814
	Corporate	791	1004
	Total	4649	4602
Net NPA		1593	1569

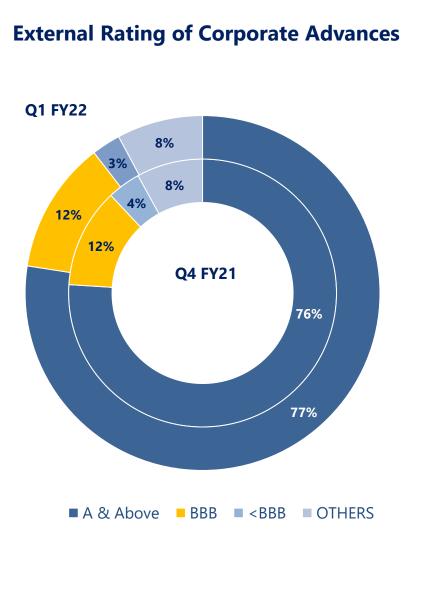
	Restructured						
			Q1	FY22		Q4 F	-Y21
	ТҮІ	PE	Balance	Of which Bonds	Bala	ance	Of which Bonds
	STANE	DARD	2574	17	16	518	7
	Net I	NPA	341	115	2	299	115
	тот	ĩ AL	2915	132	19	917	122
			Secu	urity Recei	pts		
				Q1 FY22		C	Q4 FY21
	Fa	ace Value		571			577
	Bc	ook Value		490			493
	Cı	redit Cost	2.19	Ri	sk Adjı	usted I	NIM
0.8	33 0.55	1.24	1.36	2.46	2.74	2.35	2.13
							1.64
1 FY21	1 Q2 FY21	Q3 FY21 Q4 F	Y21 Q1 FY2	2 Q1 FY21	2 FY21 Q	3 FY21 C	Q4 FY21 Q1 FY22
ci:							
ווכ	ppage R						
		Q1 FY21	Q2 FY2	1 Q3 FY2	1 Q2	4 FY21	Q1 FY22
	Retail	0.01	0.02	4.07		2.66	2.48
	Wholesale	1.19	0.00	2.83	(0.92	1.21
	Bank	0.61	0.01	3.48	·	1.88	1.91

Balance Outstanding of Covid Specific Restructuring	Amt in Cr
Retail	1422
BB	339
Agri*	204
CV/CE	32
СоВ	275
CIB	142
Total Restructuring	2414

*Includes 200 Cr of Gold Loan

Balance Outstanding of Covid Specific Restructuring in Retail	Amt in Cr
Housing Loan	736
Loan against Property	570
Auto Loan	52
Personal Loan	28
Education Loan	35
Others	1
Total Retail Restructuring	1422

FEDERAL BANK



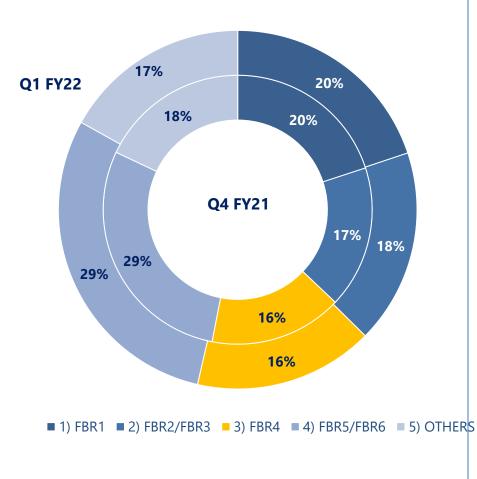
External Rating of Corporate Advances

Rating	Q1 FY-22	Q4 FY-21
A & above	77%	76%
BBB	12%	12%
< BBB	3%	4%
Others	8%	8%

Internal Rating of 'others' (Externally unrated Corporate advance from above table)

Rating	Q1 FY-22	Q4 FY-21
FBR1	9%	6%
FBR2/FBR3	1%	6%
FBR4	19%	16%
*Below FBR4 & unrated	71%	72%
*includes IBPC.		

FEDERAL BANK YOUR PERFECT BANKING PARTNER



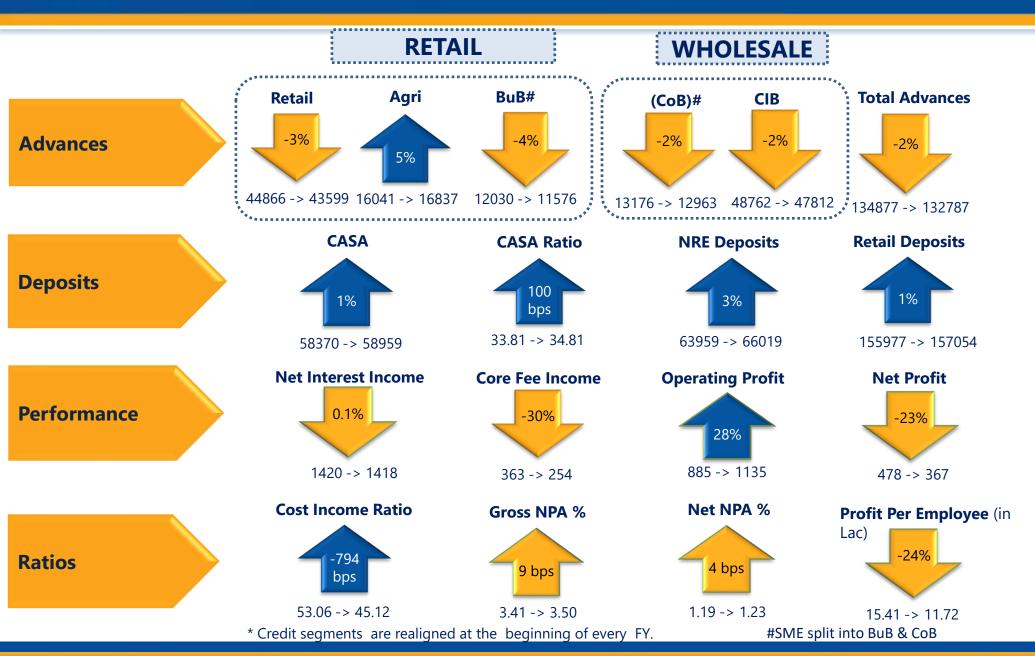
Rating	Q1 FY-22	Q4 FY-21
FBR1	20%	20%
FBR2/FBR3	18%	17%
FBR4	16%	16%
FBR5/FBR6	29%	29%
Staff	2%	3%
Gold, Advance against Deposit/Securities & others	15%	15%

Comparison : Y-o-Y (3 M)



Comparison : Q-o-Q (3 M)

FEDERAL BANK

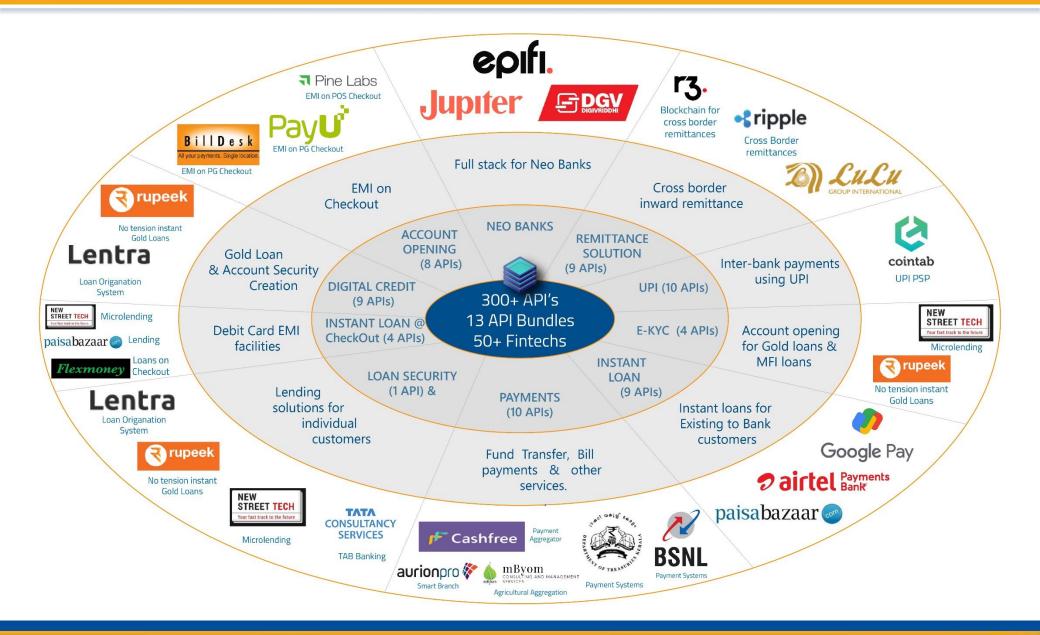






Fintech Landscape





Tap and pay with a sleek

VISA Platinum Debit Card

VISA

FEDERAL BANK

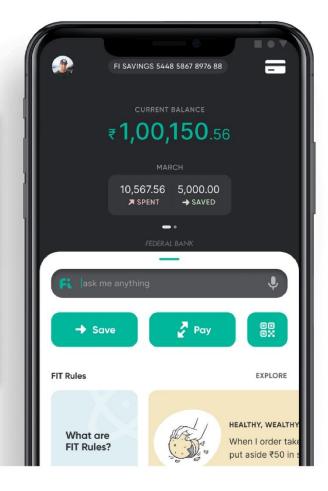
Priyanka Arora

4000

epifi.

Fi

- Fi is a next gen Neo Banking platform.
- Positioned for the salaried millennial who are digitally native across their savings, investing and borrowing needs.
- Uses advanced analytics & data science to provide consumers with a personalized banking experience.
- In partnership with Federal Bank, the "Fi" app provides a savings account & a flexible recurring deposit termed "Smart Deposit".





Innovation through Growth & Partnerships

FEDERAL BANK OUR PERFECT BANKING PART

Jupiter

- Jupiter is a Neo Banking platform powered by Federal Bank.
- Focusing on a personalised, user-centric banking and investment experience for salaried & millennial user segment.
- In partnership with the bank, Jupiter provides Savings Accounts, Debit Cards, Payments and UPI services to its users.

9:41		_	•	•••I ຈ 🗊
Jupite	er			0
Account ba ₹ 2,74,0			Deposit	money
Total ₹ 7,99,3	386 in 3 othe	er account	5	>
Recent	transactio	on		^
	d's Coffee 3:34pm			₹ 780
See all >				
1 Only for	verified men	nbers		
	back on o nt payme pay >			20 201
Your top o Spent ₹	ategories 28,500	of this mo	onth!	
	4	•	Ŵ	
Shopping ₹11,200	Dining out ₹8,200	Pets ₹2,800	Entertain ₹1,300	ATM ₹5,000
See all				>
•	4	<u>م</u>	Ĵ	2
Home	Payments	Money	Rewards	Help



Neo Banking

Catering the Under-Served/Banked



NeoBanking for BHARAT

Aadhaar Banking | Integrated Card Swipe ATM & PoS | Bill Payments | Bank Account Opening | Loan EMI Collection | BHIM Aadhaar Pay | UPI | FastTag Recharge | Remittances Service



DigiVriddhi Technologies (DGV)

- DGV is a Neo for Bharat fintech empowering the underserved & under-banked with banking facilities.
- Federal Bank, DGV & Amul have joined hands to digitize the farmer milk payment life cycle spread across 18000 Milk Societies and 36 lac farmers.
- Now farmers can receive credits in their accounts & withdraw using Micro ATM services.

Milk MicroATM





BharatPe

Merchant Network

- An offline acquirer of merchants providing QR codes for UPI Payments, POS machines and facilitating small loans.
- Bank now processes the highest number of transactions for Bharat Pe.
- We are No. 1 partner bank of Bharat Pe having 39L+ merchants on the platform & processing 10L+ transactions every day.



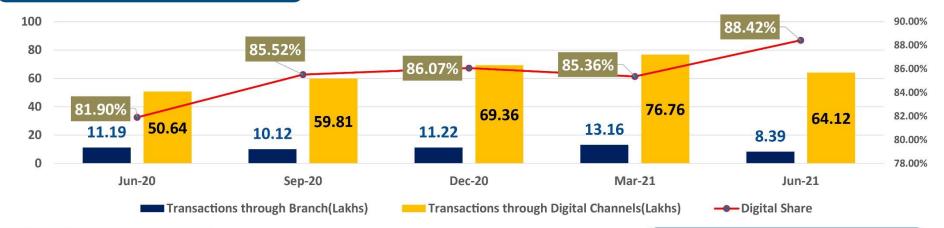
Growth in Transaction Count (In Lakhs)



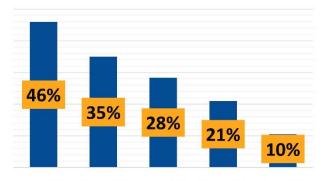
MERCHANT ACQUISITION



Branch vs Digital Transactions (In Lakhs)



YoY Growth in Digital Users



Jun-20 Sep-20 Dec-20 Mar-21 Jun-21

• We have topped '**MEITY**' Scorecard for the month of **Feb & Mar-21**.

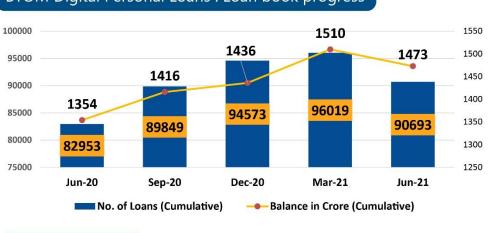
- Mobile Banking volume stands at **8650 Crore**, a **82.32%** YOY growth.
- There is a YoY growth of **10%** in active digital users.
- Digital Share stands at **88.42%** for the month of June-21.
- Count of digital active users continues to increase.

Mobile Banking Volume (In Crores)

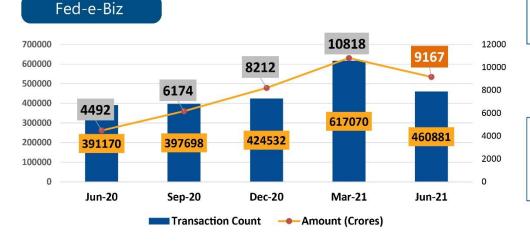


DIGITAL AT THE FORE, HUMAN AT THE CORE

*Data is only for the corresponding month



BYOM Digital Personal Loans : Loan book progress



Debit Card Spends (In Crores)





Fede biz

• BYOM enables digital instant personal loans through Federal Bank's Web Poral, FedMobile, Google Pay, Paisa Bazaar & Airtel Payments Bank.

- EMI on check out through PineLabs, Innoviti at multiple merchant locations through POS machines.
- EMI through online channels ex. Bill Desk (Amazon), Flex Money (Flipkart & Myntra) & PayU (MMT).
- Fed e-Biz is the omni channel transaction banking platform for corporates.
- 104% YOY growth in the platform and transaction volume has crossed 9K cr even amidst the pandemic.

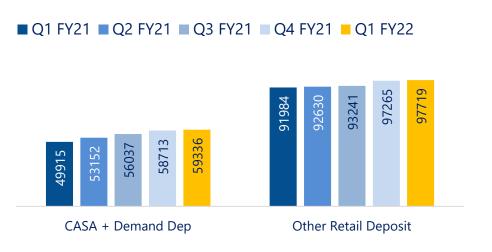
DIGITAL AT THE FORE, HUMAN AT THE CORE

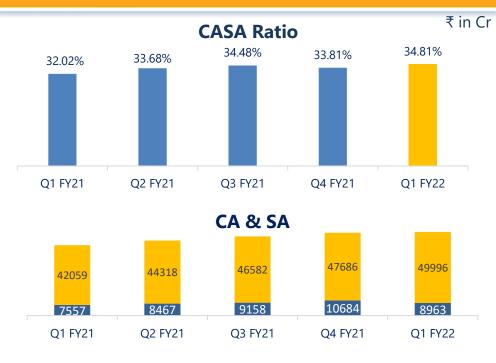


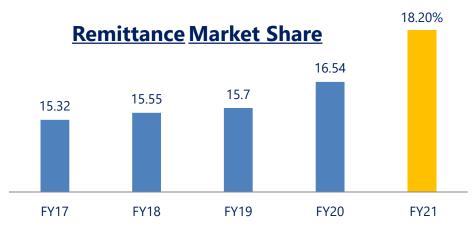
Business Parameters

Liability : Trends

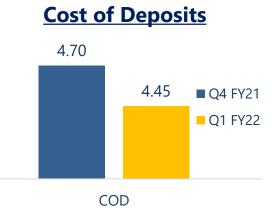
FEDERAL BANK





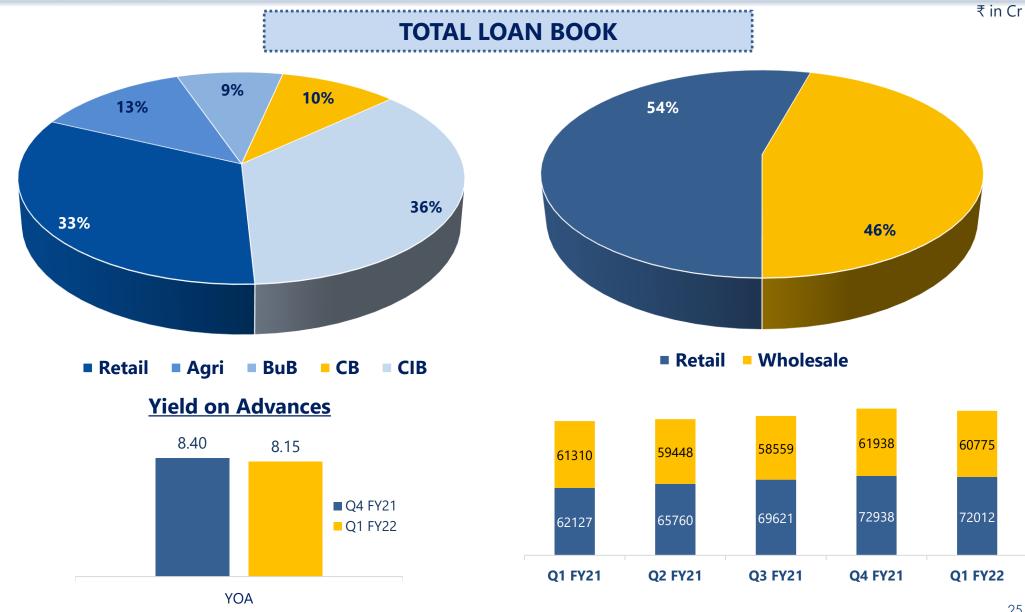






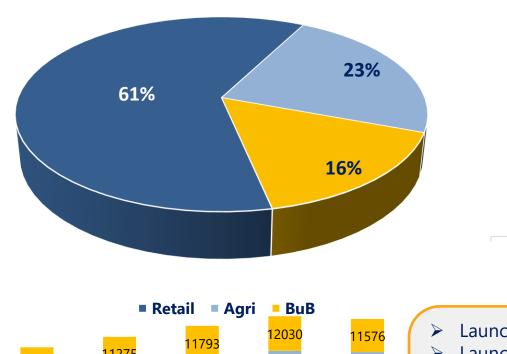
Credit Portfolio Distribution

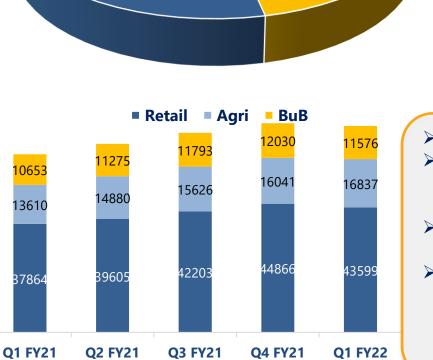
FEDERAL BANK PERFECT BANKING PA



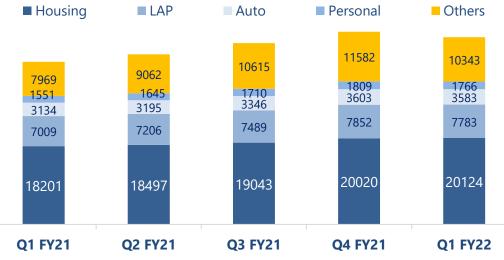
Retail Banking

FEDERAL BANK





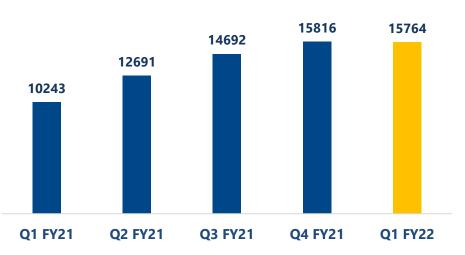




RETAIL BANKING

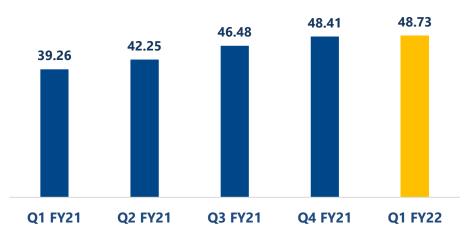
- Launched Credit cards and on-boarded 20000 cards to date
- Launched surrogate Assessment programmes for Auto loans, so as to ensure faster sanctions for small ticket Auto Loans under Maruti and Hyundai relationships.
- Disbursals through Fintech enabled Gold and Micro lending platforms crossed Rs.3500 Cr.
- The bank successfully launched its electronic platform "Fed e Connect" which provides its remittance counterparts with an elegant and efficient straight through solution for booking their FX deals.



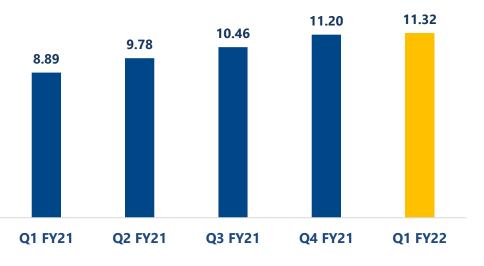


Gold Loan Portfolio





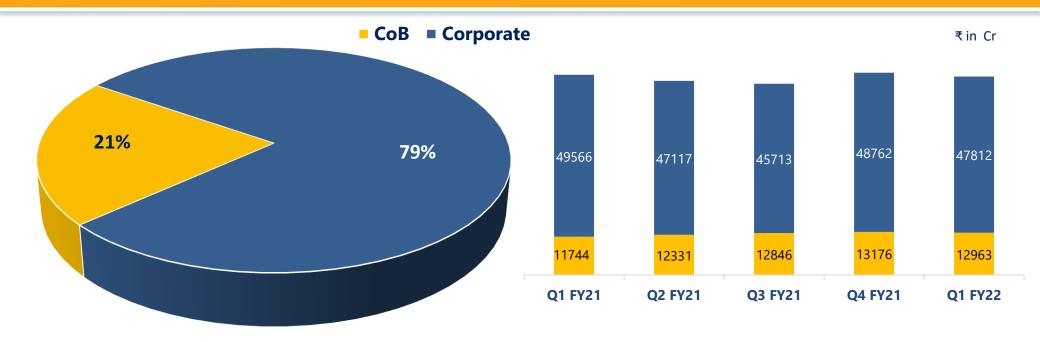
No of outstanding Accounts (in Lakhs)



LTV of 74% Yield of 11.20% Grew by 54% YoY

Wholesale Banking





WHOLESALE BANKING

- Onboarded 45 new clients in CIB and 28 new clients in CoB, across business groups, geographies and sectors during the quarter.
- Digital channel adoption and CASA enabling products (Trade and Transaction products) helped Avg CASA grow by 26% YoY in CIB and 37% YoY in CoB
- > Average Ticket Size of Wholesale Loan Book(CIB+CB) : 23 Cr
- > Average Ticket Size of CIB & CB Loans is 59 Cr & 7 Cr Respectively

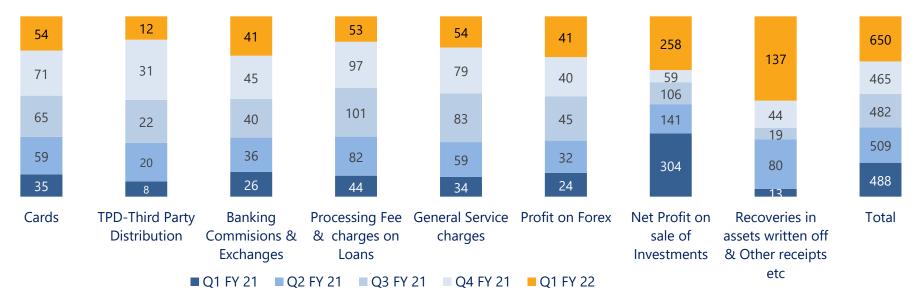
FEDERAL BANK

Fee Income Distribution : Vertical Wise



Fee Income Distribution : Item Wise

(In Cr)



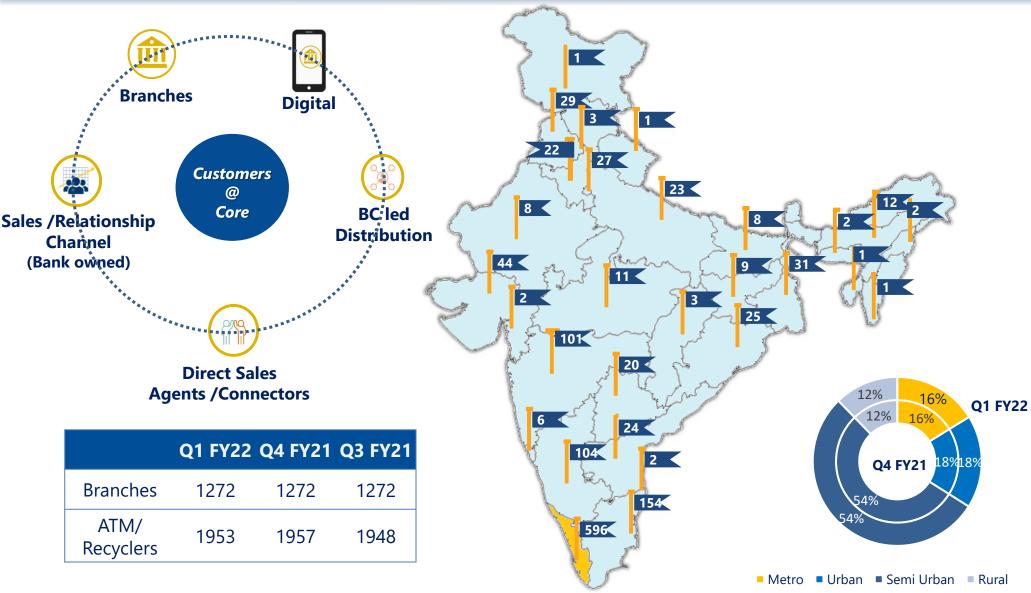
Fee Income/Other income

FEDERAL	BANK
YOUR PERFECT BAN	KING PARTNER

	Q1 FY22	Q4 FY21	Q3 FY21	Q2 FY21	Q1 FY21
Loan Processing Fee	53	97	101	82	44
Exchange, Commission, Brokerage& Other Fee Income	161	226	211	174	102
Net Profit on Forex Transactions	41	40	45	32	24
Fee Income	255	363	357	288	170
Profit on sale of securities	258	59	106	141	304
Recovery from assets written off , Other Receipts & misc.	137	44	19	80	13
Total Other income	650	465	482	509	488

Distribution : Deriving Efficiency from Footprint





₹ in Cr

	Jun-21	Mar-21
Risk Weighted Assets		
Credit Risk	94757	97762
Market Risk	3885	3763
Operational Risk	11695	10095
Total RWA	110337	111621
Tier-1 Capital Funds	15305	15455
Tier-II Capital Funds	851	868
Total Capital Funds	16156	16323
CRAR	14.64%	14.62%
Tier-I	13.87%	13.85%
Tier-II	0.77%	0.77%

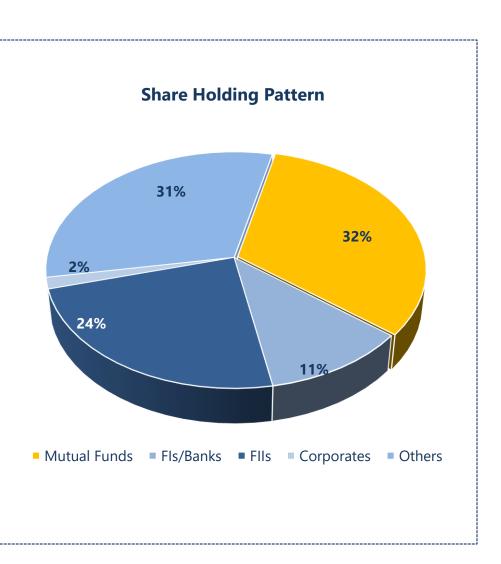


Annexures

FEDERAL BANK

₹ in Cr

	Q1 FY22	Q4 FY21
LIABILITIES		
Capital	399	399
Reserves & Surplus	16089	15724
Deposits	169393	172644
Borrowings	9350	9069
Other Liabilities & Provisions	4807	3531
TOTAL	200038	201367
ASSETS		
Cash & Balance with RBI	8284	7647
Balances with Banks, Money at Call	11705	11944
Investments	37391	37186
Advances	129765	131879
Fixed Assets	532	491
Other Assets	12361	12220
TOTAL	200038	201367



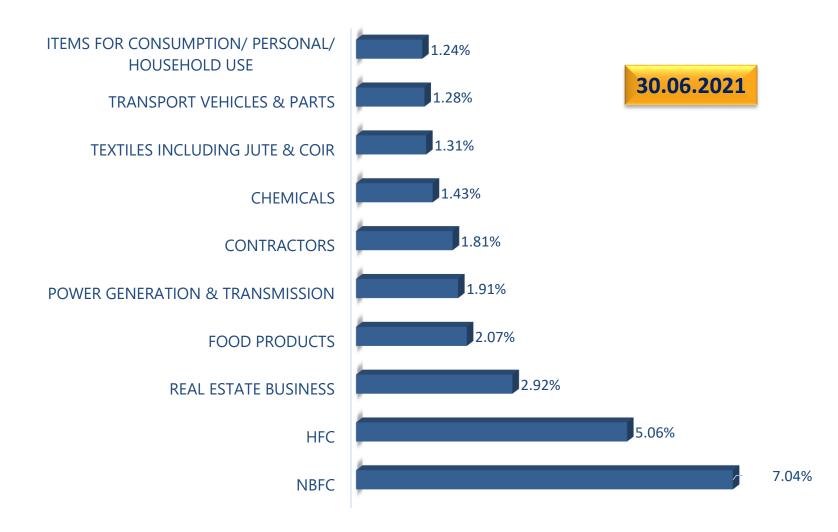
Financials

	Q1 FY22	Q4 FY21	Q-o-Q	Q1 FY21	Ү-о-Ү
Interest Income	3356	3366	-0.3%	3444	-3%
Interest Expenses	1937	1946	-0.4%	2148	-10%
Net Interest Income	1418	1420	-0.2%	1296	9%
Other Income	650	465	40%	488	33%
Operating Expense	933	1001	-7%	852	10%
Total Income	4006	3832	5%	3932	2%
Total Expense	2871	2947	-2.6%	3000	-4%
Operating Profit	1135	885	28%	932	22%
Total Provisions	768	407	89%	531	45%
Net Profit	367	478	-23%	401	-8%
Net Interest Margin (%)	3.15	3.23	-8 bps	3.07	8 bps
Cost to Income Ratio (%)	45.12	53.06	-794 bps	47.76	-264 bps

35



Top 10 Sector wise exposure as a % of Total Advance



Major Investments

Entity	% of stake
Federal Operations & Services Limited (FedServ)	100.00%
Fedbank Financial Services Limited	74.00%
Ageas Federal Life Insurance Company Limited	26.00%
Equirus Capital Private Ltd	19.90%

Subsidiaries & JVs

Ageas Federal Life Insurance Co. Ltd.

•Bank's Joint Venture Life Insurance Company, in association with Ageas

•Federal Bank holds 26% equity in the J.V.

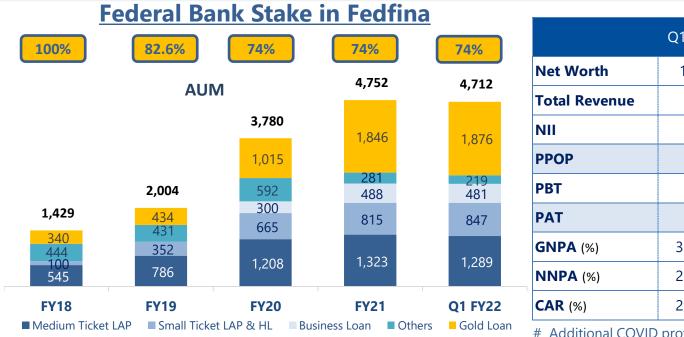
•Started selling life insurance products from March 2008

FedBank Financial Services Ltd.

- •Total AUM 4700+ Cr.
- •Marketing Retail Asset Products of the Bank
- •Retail Hubs established at major centres all over India
- •Separate mechanism established for speedy and dedicated processing of retail loans sourced through this channel.

Federal Operations & Services Limited (FedServ)

- •FedServ is a wholly owned subsidiary company of Federal Bank.
- •It provides operational & technology oriented services to Federal Bank
- •Located at Visakhapatanam & Kochi
- •Designed to deliver excellence in service, mitigation of risk and cost efficiencies



					₹ in Cr
	Q1 FY22	Q1 FY21	Y-o-Y	Q4 FY21	Q-o-Q
Net Worth	1047	708	48%	832	26%
Total Revenue	197	150	32%	190	4%
NII	99	73	35%	94	5%
РРОР	49	30	63%	42	16%
РВТ	20	19	6%	29	-32%
РАТ	15	14	5%	22	-32%
GNPA (%)	3.21%	1.49%	172 bps	0.98%	224 bps
NNPA (%)	2.68%	1.28%	140 bps	0.79%	189 bps
CAR (%)	26.9%	18.1%	878 bps	23.5%	338 bps
		1. 1. A. A.		1 /04 T	

Additional COVID provision carried in the books as on Jun'21 - ₹ 55.92 Cr

HIGHLIGHTS

- Raised ₹ 200 Cr capital through rights issue in Jun'21
- 10 New Small Ticket LAP branches launched in Q1FY22
- Collections bounced back in June, post COVID 2 impact
- Certified 16th Best Small Company in India BPTW 2021







• Fixed Deposits and Certificate of Deposits enjoy highest rating in that class.

Awards & Accolades





Declared Winner in the Private Sector Banks in India, for improvement in financial performance, good asset quality and product diversification with technology and digital experience for customers, at the prestigious Outlook Money Awards

Recognized as one among India's Best 50 Companies to work for in 2021 by Great Place to Work Institute.



This presentation is not a complete description of the Bank. This presentation may contain statements that constitute forward-looking statements. All forward looking statements are subject to risks, uncertainties and assumptions that could cause actual results to differ materially from those contemplated by the relevant forward-looking statement. Important factors that could cause actual results to differ materially include, among others, future changes or developments in the Bank's business, its competitive environment and political, economic, legal and social conditions. Given these risks, uncertainties and other factors, viewers of this presentation are cautioned not to place undue reliance on these forward-looking statements. The Bank disclaims any obligation to update these forward-looking statements to reflect future events or developments.

All information contained in this presentation has been prepared solely by the Bank. No information contained herein has been independently verified by anyone else. No representation or warranty (express or implied) of any nature is made nor is any responsibility or liability of any kind accepted with respect to the truthfulness, completeness or accuracy of any information, projection, representation or warranty (expressed or implied) or omissions in this presentation. Neither the Bank nor anyone else accepts any liability whatsoever for any loss, howsoever, arising from any use or reliance on this presentation or its contents or otherwise arising in connection therewith. This presentation may not be used, reproduced, copied, distributed, shared, or disseminated in any other manner.

Thank You

