Investor Information





Sanjeevani – India's Biggest Vaccination Drive

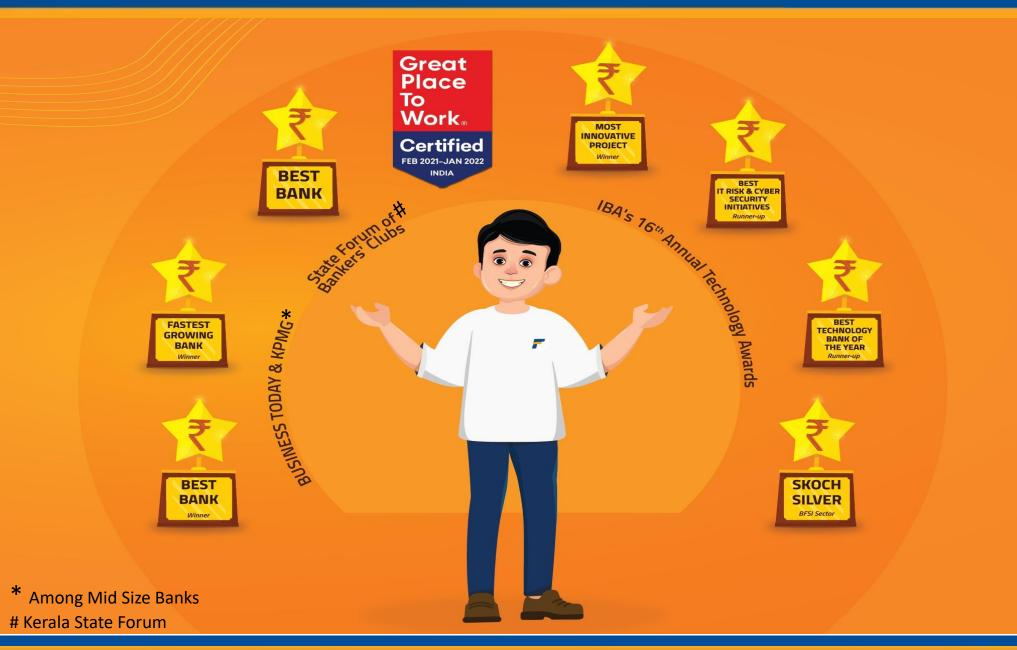




On World Health Day, Federal Bank, as part of its CSR initiative, flagged off Sanjeevani, India's biggest vaccination drive in association with Network 18, at Attari Border, Amritsar. As part of this initiative, the Bank would adopt 5 districts namely Amritsar, Indore, Nashik, Guntur and Dakshin Kannada and run vaccination drives in these districts.

Awards & Accolades





Key Messages

FEDERAL BANK

Robust Financial Performance

Strong Balance Sheet

> Adequately Capitalized

Strong Bottomline Performance

- Highest ever quarterly Net Profit @ 478 Cr, up by 59% YoY
- Q4 FY21 ROA @ 1.02%, increase of 33 bps YoY and ROE @ 12.20%, increase of 379 bps YoY
- Operating Profit @ 885 Cr for Q4

Granular Liability Franchise

- CASA grew by 26% YoY and CASA Ratio at 33.81%
- Retail Deposits at 90% of Total Deposits
- More than ₹ one trillion inward remittances received in the Financial Year

Asset Quality

- NNPA @ 1.19%, amongst the best in the industry
- PCR increased from 53.39% to 65.14% on a YoY basis.

New Initiatives/ Digital Update

- Launched the much-awaited Credit Card for staff, with seamless end to end digital onboarding. Oncourse to launch it to ETB customers in the current quarter.
- Tied up with Mashreq Bank which helps in faster inward remittances.

Credit Growth in Chosen Areas

- Total Advances grew by 9% YoY
- Retail Advances grew by 19% YoY
- Gold loans grew by 70% YoY
- Business Banking grew by 13% YoY & Commercial Banking grew by 11% YoY

Income and Cost Streams

- Robust traction in NII @1420 Cr, grew by
- 17% YoY, against credit growth of 9%
- Highest ever Core Fee Income at 363 Cr
- Other Income @ 465 Cr
- Cost to Income @ 53.06%
- NIM @ 3.23%, an increase of 19 bps YoY, despite interest reversals

Steady Growth in Market Share

- Market Share in Advances at 1.19%
- Market Share in Deposits at 1.11%
- Market Share in Personal Inward remittance business increased to 17.54%

Balance Sheet and Capital

- Balance Sheet grew by 11% YoY (Rs 2.01 L Cr)
- Total business crossed milestone figure of 3 L Cr, grew 11% YoY (Rs 3.04 L Cr)
- CRAR at 14.62%

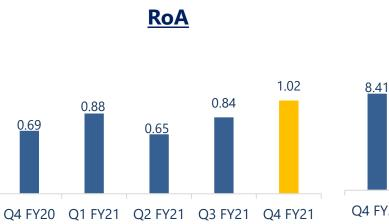
Performance Highlights Y-o-Y

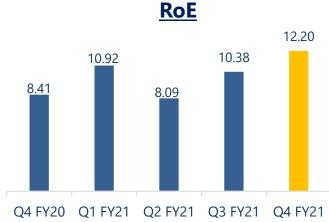
FEDERAL BANK YOUR PERFECT BANKING PARTNER

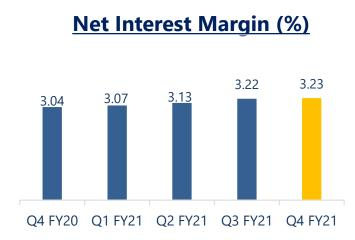
Net Profit	59%	Retail Banking Agri Banking	19% 23%
RoA RoE	@ 1.02 % @12.20 %	Business Banking (BuB)	13% 🕇
Cost to Income Ratio	@53.06 %	Commercial Banking (CoB)	11% 🕇
GNPA NNPA	@ 3.41% @ 1.19%	Total Advance	9%
NII NIM	17% @ 3.23%	CASA NRE Deposit	26% 12%
Capital Adequacy (CRAR)	@14.62% 🕇	Total Deposit	13% 🔶

Key Ratios





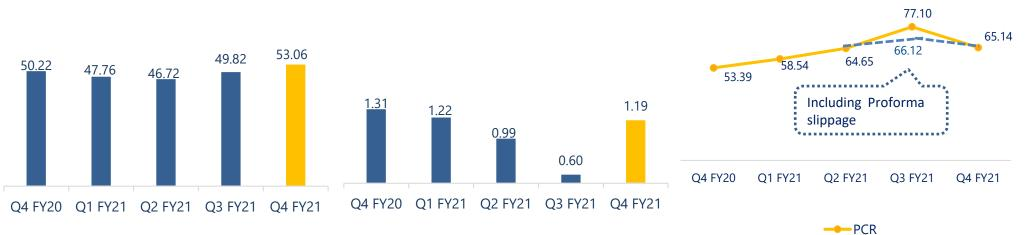




Cost to Income Ratio

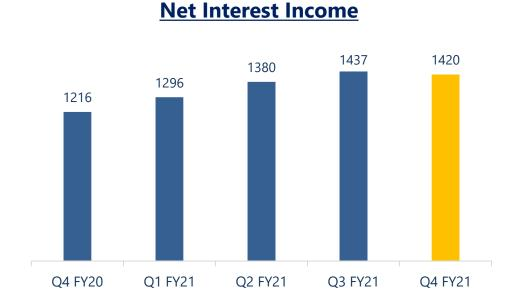
<u>NNPA (%)</u>

<u>PCR (%)</u>

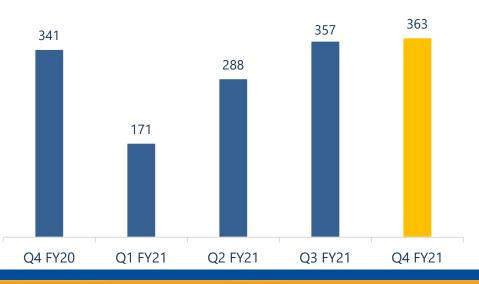


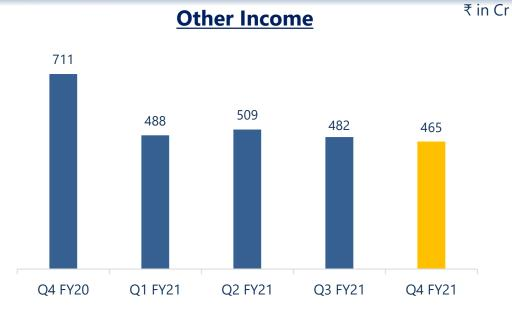
Strong progress on NII & Core Fee

FEDERAL BANK

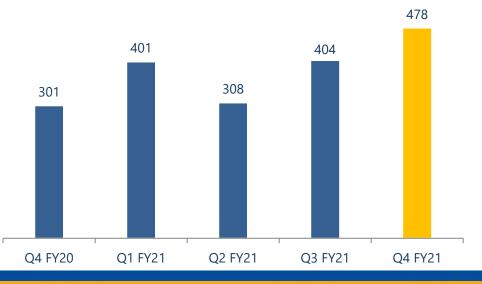


Fee Income





<u>Net Profit</u>



FEDERAL BANK

		Q4 FY21	Q3 FY21	Q2 FY21	Q1 FY21	Q4 FY20
Shareholder Value	Book Value (Per Share in ₹)	80.77	78.39	76.38	74.85	72.86
Shareholder value	EPS (annualized)	9.71	8.04	6.12	8.07	6.06
Granularity	CASA + Deposits <2 Cr (% of Total Deposits)	88%	90%	90%	89%	87%
	ROA	1.02	0.84	0.65	0.88	0.69
Profitability (Annualized)	RoRWA	1.91	1.64	1.28	1.64	1.23
	ROE	12.20	10.38	8.09	10.92	8.41
Efficiency	Cost/Income	53.06	49.82	46.72	47.76	50.22
	Net NPA%	1.19	0.60	0.99	1.22	1.31

Asset Quality - Covid Specific Restructuring

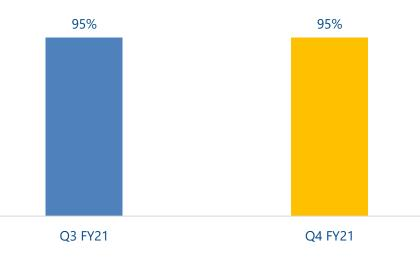
FEDERAL BANK

Covid Specific Restructuring Details	Amt in Cr
Restructuring done in Q2 FY21	28
Restructuring done in Q3 FY21	663
Restructuring done in Q4 FY21	718
Total Restructuring	1409



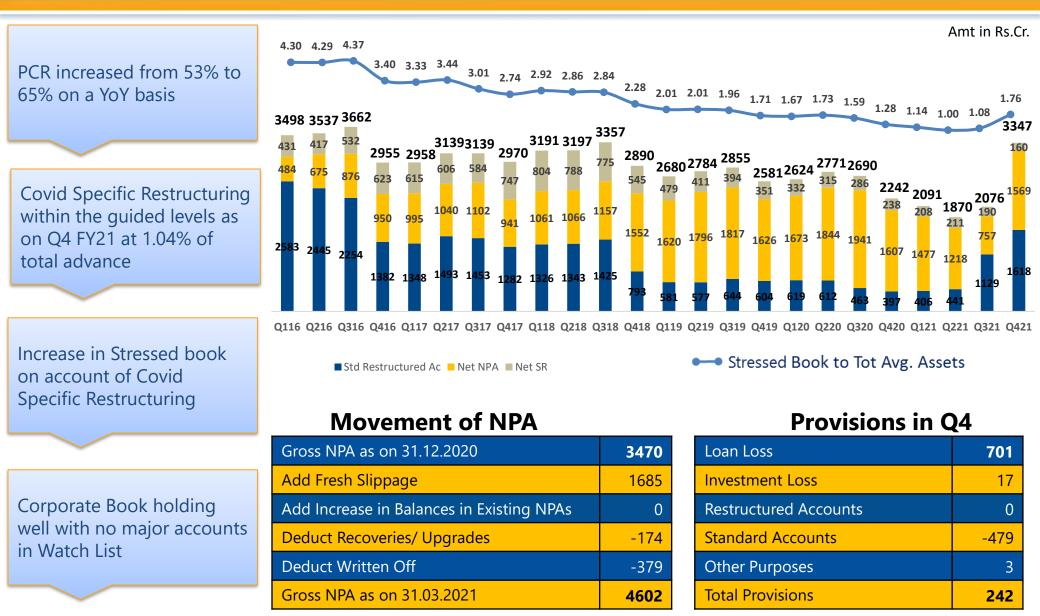
Covid Specific Restructuring Business Wise	Amt in Cr
Retail	959
BB	236
СоВ	209
Agri	5
Total Restructuring	1409

Collection Efficiency



Asset Quality Trends





10

Fresh Slippages Break up



	Fresh S	Slippage	s					Restructure	d	
	Q4	Q3*	Q4				Q4	FY21	Q3	FY21
	FY21	FY21	FY20	FY21	FY20	ТҮРЕ	Balance	Of which Bonds	Balance	Of which Bonds
Retail	301	314	97	617	463	STANDARD	1618	7	1129	42
Agri	89	159	36	250	225	Net NPA	299	115	196	80
BuB	73	196	54	270	314	TOTAL	1917	122	1325	122
							Sec	urity Receip	ots	
СоВ	135	108	68	251	194			Q4 FY21		Q3 FY21
Corporate	0	312	29	486	637	Face Value	e	577		594
Total	598	1089	284	1874	1832	Book Valu	e	493		507

* Includes Proforma slippages

NPA Composition		Q4 FY21	Q4 FY20
	Business	NPA	NPA
	Retail	1222	717
Gross NPA	Agri	715	567
	BuB	847	703
	СоВ	814	678
	Corporate	1004	866
	Total	4602	3531
N	let NPA	1569	1607



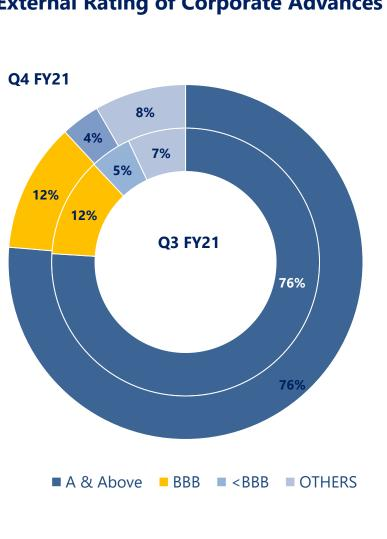
Q4 FY20 Q1 FY21 Q2 FY21 Q3 FY21 Q4 FY21 Q4 FY20 Q1 FY21 Q2 FY21

Q2 FY21 Q3 FY21 Q4 FY21

Slippage Rat	e
--------------	---

	Q4 FY20	Q1 FY21	Q2 FY21	Q3 FY21	Q4 FY21
Retail	1.26	0.01	0.02	0.14	6.38
	0.63	1.16	0.00	0.00	3.79
Bank	0.94	0.59	0.01	0.07	5.20

FEDERAL BANK



External Rating of Corporate Advances

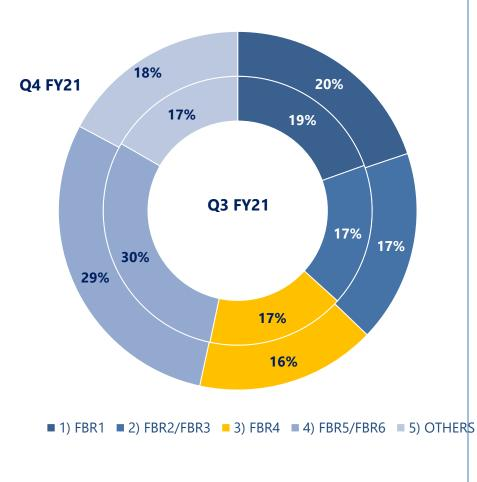
External Rating of Corporate Advances

Rating	Q4 FY-21	Q3 FY-21
A & above	76%	76%
BBB	12%	12%
< BBB	4%	5%
Others	8%	7%

Internal Rating of 'others' (Externally unrated Corporate advance from above table)

Rating	Q4 FY-21	Q3 FY-21
FBR1	6%	15%
FBR2/FBR3	6%	7%
FBR4	16%	15%
*Below FBR4 & unrated	72%	63%
*includes IBPC.		

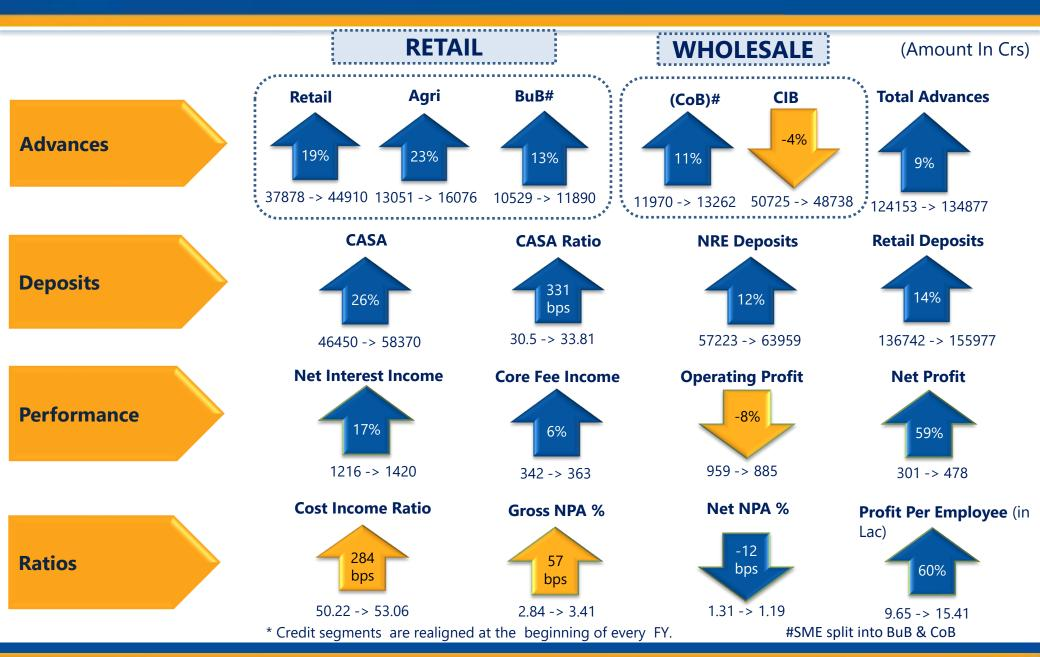
FEDERAL BANK YOUR PERFECT BANKING PARTNER



Rating	Q4 FY-21	Q3 FY-21
FBR1	20%	19%
FBR2/FBR3	17%	17%
FBR4	16%	17%
FBR5/FBR6	29%	30%
Staff	3%	2%
Gold, Advance against Deposit/Securities & others	15%	15%

Comparison : Y-o-Y (3 M)

FEDERAL BANK



Comparison : Q-o-Q (3 M)

FEDERAL BANK



Digital Migration









Digital Kiosk

- Fed-e-Studio is our fully digital self-service digital kiosk available for our customers.
- Customers can perform transactions like Fund Transfer, Cheque deposit directly to CTS, Open Deposits, Request for statements, Cheque book & ATM card, etc. using the kiosk
- The facility is available across 7 cities pan India.



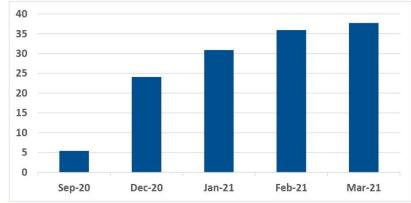




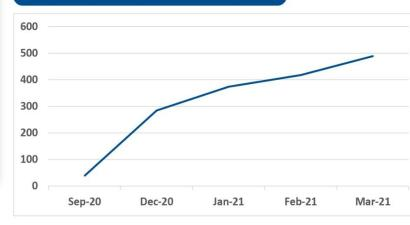
Merchant Network

- Bharat Pe now serves more than 65 lakh customers.
- Federal Bank now processes the highest number of transactions for Bharat Pe – and this was achieved in a record time of 8 months.
- We have become No. 1 partner bank of Bharat Pe
- 15L+ transactions are processed every day.
- 37L+ merchants are available on the platform.

Number of Merchants (In Lakhs)



Growth in Transaction Count (In Lakhs)









DIGITAL AT THE FORE, HUMAN AT THE CORE



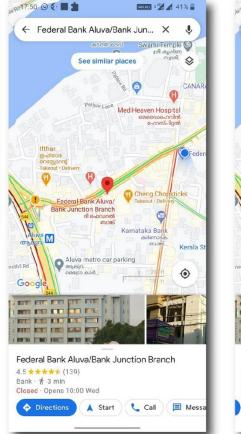
C Feddy on Google Business Messaging

- We have become **First bank** in the country to go live on Google Business Messaging.
- The functionality allows our customers to chat with our AI based Personal Assistant Feddy & resolve their queries instantly without a phone call, directly while doing a search in Google Maps or Google.

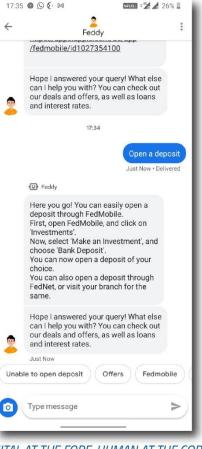
#1 Search for your desired branch on Google Search/Maps.

#2 Tap on 'Message/Chat' icon from the bottom menu.

#3 Voila! Start typing your query.



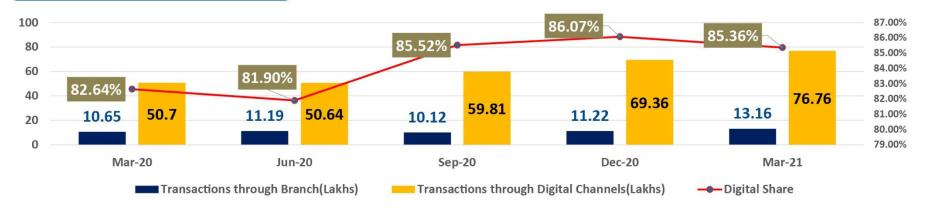




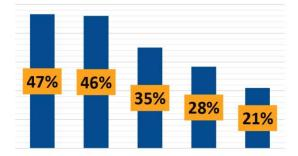
DIGITAL AT THE FORE, HUMAN AT THE CORE



Branch vs Digital Transactions (In Lakhs)



YoY Growth in Digital Users



Mar-20 Jun-20 Sep-20 Dec-20 Mar-21

- Mobile Banking monthly has crossed **10K** crores, highest ever even amidst the COVID crisis & a **85.92%** YOY growth.
- There is a YoY growth of 21% in active digital users.
- Digital Share stands at **85.36%** for the month of March-21 and **86%** overall.
- Count of digital active users continues to increase.

Mobile Banking Volume (In Crores)

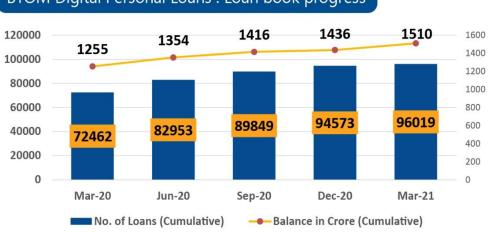


Volume — YOY Growth

DIGITAL AT THE FORE, HUMAN AT THE CORE

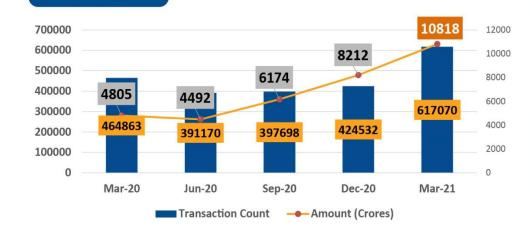
^{*}Data is only the corresponding month





BYOM Digital Personal Loans : Loan book progress

Fed-e-Biz



Debit Card Spends (In Crores)



B Y O M

- BYOM enables digital instant personal loans through Federal Bank's Web Poral, FedMobile, Google Pay, Paisa Bazaar & Airtel Payments Bank.
- EMI on check out through PineLabs, Innoviti at multiple merchant locations through POS machines.
- EMI through online channels ex. Bill Desk (Amazon), Flex Money (Flipkart & Myntra) & PayU (MMT).

Fede biz	• Fed e-Biz is the omni channel transaction banking platform for corporates.
	• Transaction volume has crossed 10k Cr for the first time.

• 125% YOY growth has been observed on the platform.

DIGITAL AT THE FORE, HUMAN AT THE CORE



Business Parameters

Liability : Trends

FY17

FY18

*Cumulative as on Dec-2020

FY19

FY20

FEDERAL BANK DUR PERFECT BANKING PA

34.48%

Q3 FY21

46582

Q3 FY21

Q4 FY21

₹ in Cr

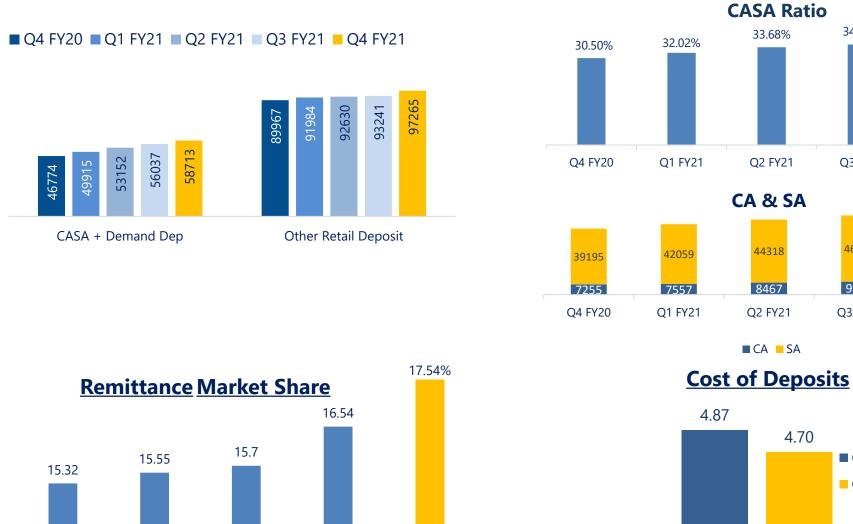
33.81%

Q4 FY21

47686

10684

Q4 FY21



FY21*

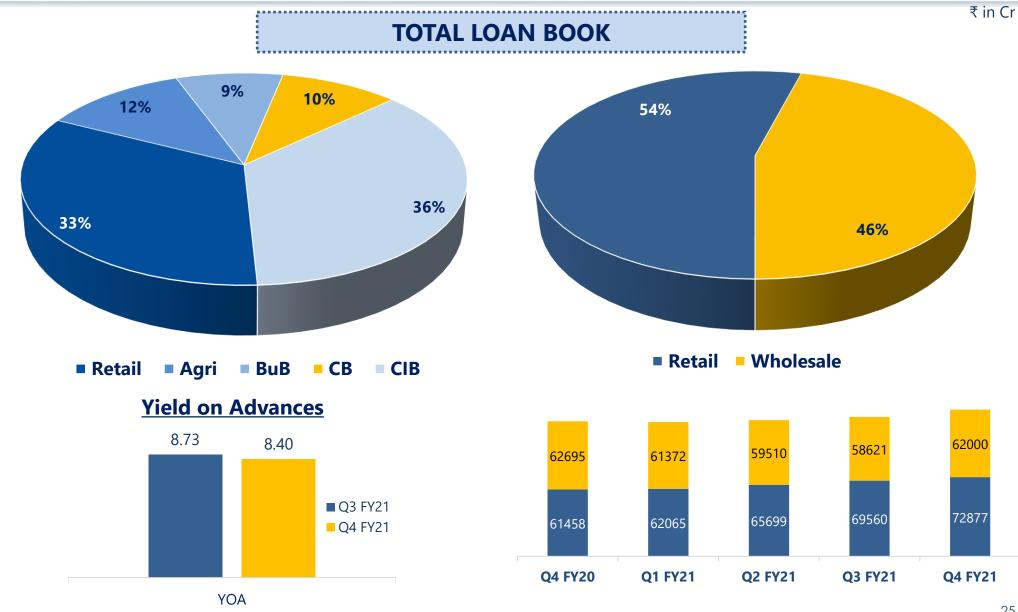
9158 Q3 FY21

COD

24

Credit Portfolio Distribution

FEDERAL BANK PERFECT BANKING PA



Retail Banking

Q4 FY20

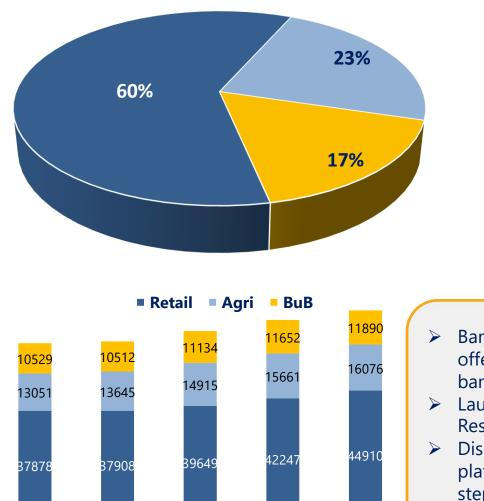
Q1 FY21

Q2 FY21

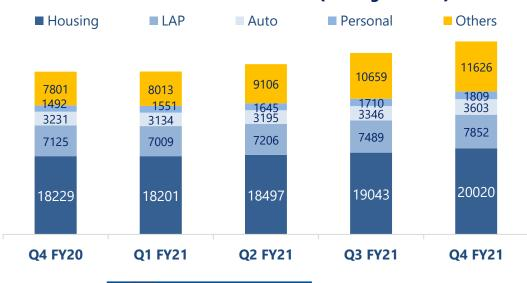
Q3 FY21

Q4 FY21

FEDERAL BANK



Retail Loan Book (Excl Agri & BuB) ₹ in Cr

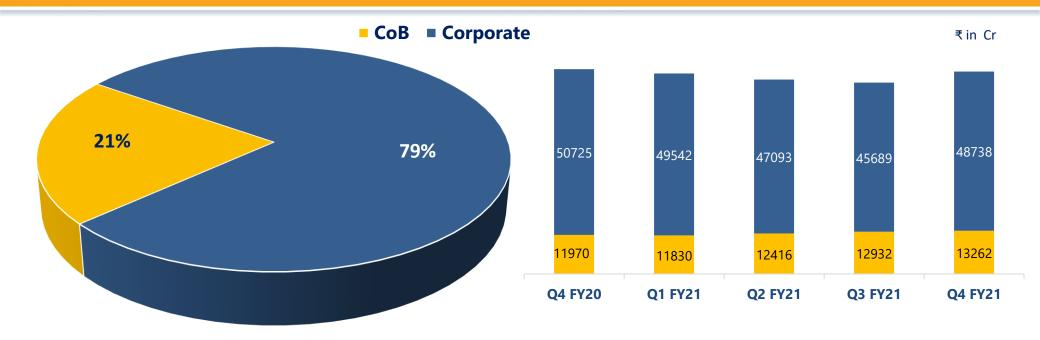


RETAIL BANKING

- Bank's partnership with Epifi for its neobanking went live, which offers an interactive, personalized and transparent digital banking experience
- Launched outward remittance platform –Fed e Remit for Resident Individuals and NRIs to remit funds from India.
- Disbursals through Fintech enabled Gold and Micro lending platforms crossed Rs.3000 Cr. One more Fintech tie-up for Door step gold loan with Orocorp Technologies launched.
- Strategic tie up with ICICI Securities to offer online trading services to customers.

Wholesale Banking





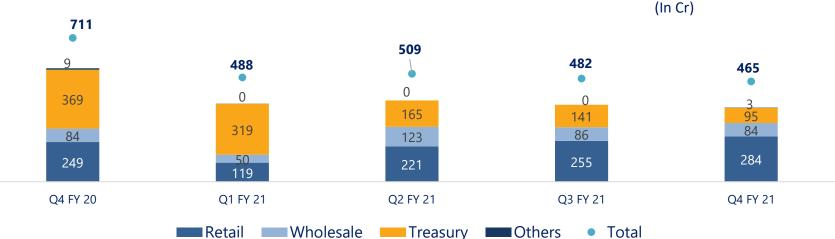
WHOLESALE BANKING

- Focus on New name acquisition continues to yield result with 148 NTB clients in CIB and 164 NTB clients in CoB during the FY, higher than the previous year despite pandemic. These include several marquee names across sectors and geographies.
- Digital Banking Launched eNach and online CP issuance seen further traction with new client additions. More than 80% of total transaction is done through Digital channel now.
- Average Ticket Size of Wholesale Loan Book(CIB+CB) : 22 Cr
- > Average Ticket Size of CIB & CB Loans is 56 Cr & 7 Cr Respectively

Fee Income : Distribution

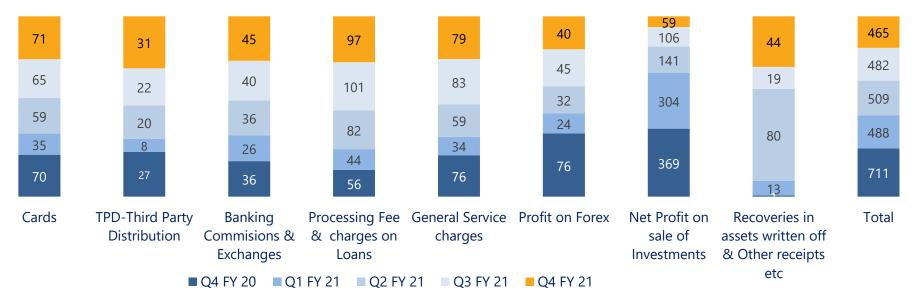
FEDERAL BANK

Fee Income Distribution : Vertical Wise



Fee Income Distribution : Item Wise

(In Cr)

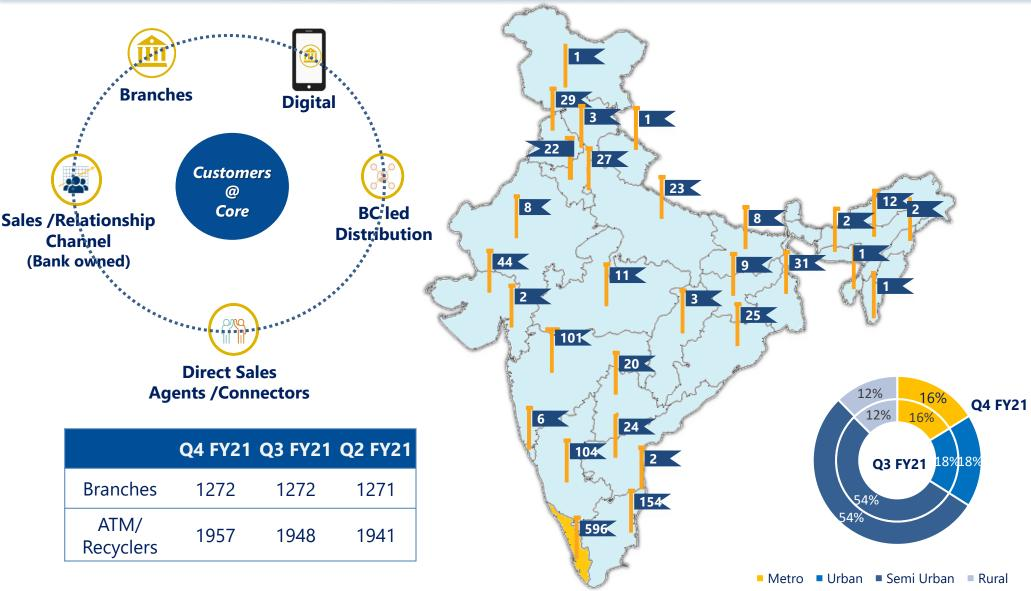




	Q4 FY21	Q3 FY21	Q2 FY21	Q1 FY21	Q4 FY20
Loan Processing Fee	97	101	82	44	56
Exchange, Commission, Brokerage& Other Fee Income	226	211	174	103	209
Net Profit on Forex Transactions	40	45	32	24	76
Fee Income	363	357	288	171	341
Profit on sale of securities	59	106	141	304	369
Recovery from assets written off , Other Receipts & misc.	44	19	80	13	1
Total Other income	465	482	509	488	711

Distribution : Deriving Efficiency from Footprint





₹ in Cr

	Mar-21	Dec-20
Risk Weighted Assets		
Credit Risk	97762	93847
Market Risk	3763	3808
Operational Risk	10095	10095
Total RWA	111621	107751
Tier-1 Capital Funds	15455	14003
Tier-II Capital Funds	868	1416
Total Capital Funds	16323	15419
CRAR	14.62%	14.31%
Tier-I	13.85%	13%
Tier-II	0.77%	1.31%

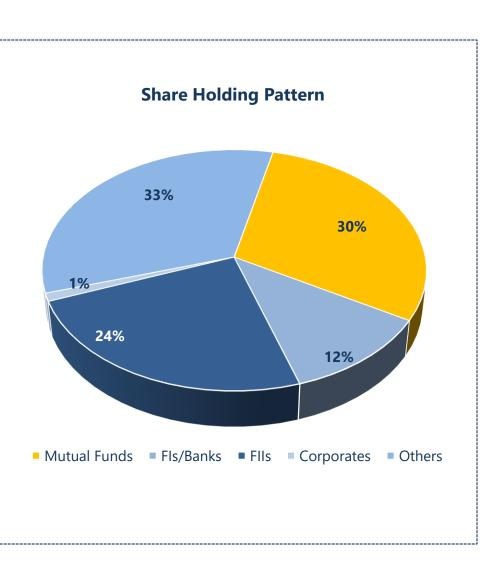


Annexures

FEDERAL BANK

₹ in Cr

	Q4 FY21	Q3 FY21
LIABILITIES		
Capital	399	399
Reserves & Surplus	15724	15246
Deposits	172644	161670
Borrowings	9069	12474
Other Liabilities & Provisions	3531	7058
TOTAL	201367	196847
ASSETS		
Cash & Balance with RBI	7647	6410
Balances with Banks, Money at Call	11944	18965
Investments	37186	34389
Advances	131879	125505
Fixed Assets	491	465
Other Assets	12220	11113
TOTAL	201367	196847



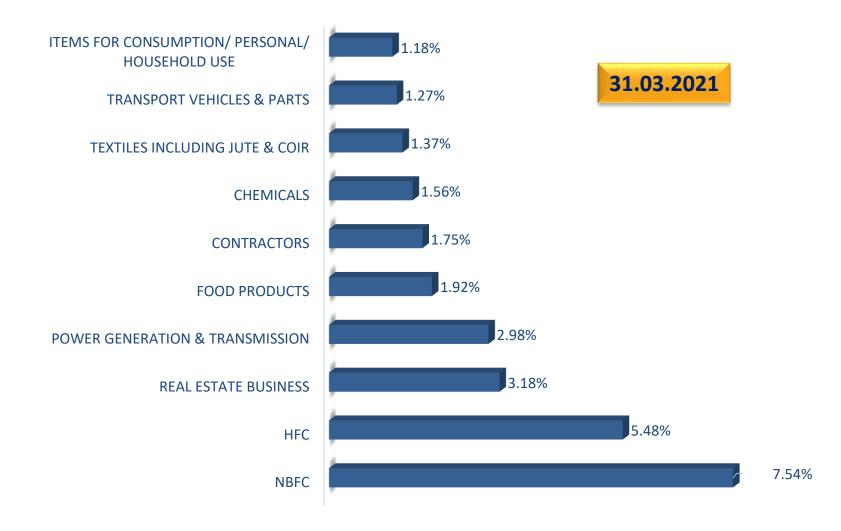
Financials

	Q4 FY21	Q3 FY21	Q-o-Q	Q4 FY20	Ү-о-Ү
Interest Income	3366	3460	-3%	3397	-1%
Interest Expenses	1946	2022	-4%	2181	-11%
Net Interest Income	1420	1437	-1%	1216	17%
Other Income	465	482	-3%	711	-35%
Operating Expense	1001	956	5%	968	3%
Total Income	3832	3941	-3%	4108	-7%
Total Expense	2947	2978	-1%	3149	-6%
Operating Profit	885	963	-8%	959	-8%
Total Provisions	407	559	-27%	658	-38%
Net Profit	478	404	18%	301	59%
Net Interest Margin (%)	3.23	3.22	1 bp	3.04	19 bps
Cost to Income Ratio (%)	53.06	49.82	324 bps	50.22	284 bps

₹ in Cr



Top 10 Sector wise exposure as a % of Total Advance



Major Investments

Entity	% of stake
Federal Operations & Services Limited (FedServ)	100.00%
Fedbank Financial Services Limited	74.00%
Ageas Federal Life Insurance Company Limited	26.00%
Equirus Capital Private Ltd	19.90%

Subsidiaries & JVs

Ageas Federal Life Insurance Co. Ltd.

•Bank's Joint Venture Life Insurance Company, in association with Ageas

•Federal Bank holds 26% equity in the J.V.

•Started selling life insurance products from March 2008

FedBank Financial Services Ltd.

- •Total AUM 4750+ Cr.
- •Marketing Retail Asset Products of the Bank
- •Retail Hubs established at major centres all over India
- •Separate mechanism established for speedy and dedicated processing of retail loans sourced through this channel.

Federal Operations & Services Limited (FedServ)

- •FedServ is a wholly owned subsidiary company of Federal Bank.
- •It provides operational & technology oriented services to Federal Bank
- •Located at Visakhapatanam & Kochi
- •Designed to deliver excellence in service, mitigation of risk and cost efficiencies

FedBank Financial Services Ltd. (FEDFINA)

FEDERAL BANK

Fe	deral Bank St	take in Fedf	fina						:	₹ in Cr
100%	82.6%	74%	74%		Q4 FY21	Q4 FY20	Y-o-Y	FY21	FY20	Y-o-Y
			4,752	Net Worth	831	694	20%	831	694	20%
	AUM	2 700		Total Revenue	190	150	26%	674	449	50%
		3,780	1,846	NII	94	69	36%	337	206	64%
		1,015		РРОР	42	27	57%	149	71	109%
	2,004	592	281 488	РВТ	29	17	76%	72	57	28%
1,429	<mark>434</mark> 431	300 665	815	РАТ	22	11	101%	59	40	48%
340 444	352			GNPA (%)	0.98%	1.74%	-76 bps	0.98%	1.74%	-76 bps
100 545	786 1,208	1,208	1,323	NNPA (%)	0.79%	1.52%	-73 bps	0.79%	1.52%	-73 bps
FY18	FY19	FY20	FY21	CAR (%)	23.5%	17.9%	558 bps	23.5%	18.3%	514 bps
■ Medium Ticket LAP ■ Small Ticket LAP & HL ■ Business Loan ■ Others ■ Gold Loan # Additional COVID provision carried YTD Mar'21 - ₹ 39.1 Cr (Total B/S provision : ₹ 45.3 Cr).										
				## Technical wr			FY21:₹29	.Cr (PY-1	vil)	
HIC	GHLIGHTS									
Crossed	Balance Sheet size	e of Rs 5,000 Cr	in Q4'21	Increase in	n Collecti	ion Effici	iency (C	E%) pos	t lockdo	own
• FY'21 PA ⁻	T increase by 48%	to ₹ 59 Cr (₹ 4	0 Cr FY'20)	• CE% for in	stallmen	it loans a	at 96% d	of the pr	re-COVI	D level
12	12 360 2,130 ₹.4,752cr AA-(Stable) 23						ົ່	E0 /		
١٢	360	· · ·	'	₹. 4 ,752Cr AA - (Stable) 23.				0.570		
STATES	BRANCHES	EMPLOY	/ees loan	S 🛛 LOAN BOOK 🚽 CREDIT RATING 🚽 CAPITAL ADEQU						UACY

(IND-RA)





• Fixed Deposits and Certificate of Deposits enjoy highest rating in that class.

Accolades

FEDERAL BANK

Federal Bank's Srinivasan is BS Banker of the Year

Five-member jury chooses him for consistency of performance

BS REPORTER


Shyam Srinivasan, managing director and chief executive officer (CEO) of Federal Bank, is the Business Standard Banker of the Year for 2019-20 for his bank's consistent healthy performance at a time when most of its peers witnessed large stress on asset quality, registered losses, or even invited

SHYAM SRINIVASAN has been heading the bank since 2010. Last year, he got an extension for another year regulatory actions.

The unanimous decision was taken by a high-profile jury of five, chaired by former Reserve Bank of India deputy governor S S Mundra. Other members were Keki Mistry, vice-chairman and CEO of Housing Development Finance

Corporation; Rashesh Shah, chairman and CEO of Edelweiss Group; Pratip Chaudhuri, former State Bank of India chairman; and Anil Singhvi, chairman of Ican Investment Advisors. The jury met via videoconferencing to finalise the winner, a departure from the usual practice because of the pandemic restrictions.

Srinivasan, who has been heading the bank since 2010, and last year got an extension for another year, has been "low profile and did his job quietly",



observed one of the jury members. From the initial rounds of vetting, the bank's nomination was common in all the jury members' personal picks. Chosen as Banker of the Year" by Business Standard as a recognition for Bank's Consistent Performance"



This presentation is not a complete description of the Bank. This presentation may contain statements that constitute forward-looking statements. All forward looking statements are subject to risks, uncertainties and assumptions that could cause actual results to differ materially from those contemplated by the relevant forward-looking statement. Important factors that could cause actual results to differ materially include, among others, future changes or developments in the Bank's business, its competitive environment and political, economic, legal and social conditions. Given these risks, uncertainties and other factors, viewers of this presentation are cautioned not to place undue reliance on these forward-looking statements. The Bank disclaims any obligation to update these forward-looking statements to reflect future events or developments.

All information contained in this presentation has been prepared solely by the Bank. No information contained herein has been independently verified by anyone else. No representation or warranty (express or implied) of any nature is made nor is any responsibility or liability of any kind accepted with respect to the truthfulness, completeness or accuracy of any information, projection, representation or warranty (expressed or implied) or omissions in this presentation. Neither the Bank nor anyone else accepts any liability whatsoever for any loss, howsoever, arising from any use or reliance on this presentation or its contents or otherwise arising in connection therewith. This presentation may not be used, reproduced, copied, distributed, shared, or disseminated in any other manner.

Thank You

